# LED Vapor Tight / Linear Fixture Luminaries

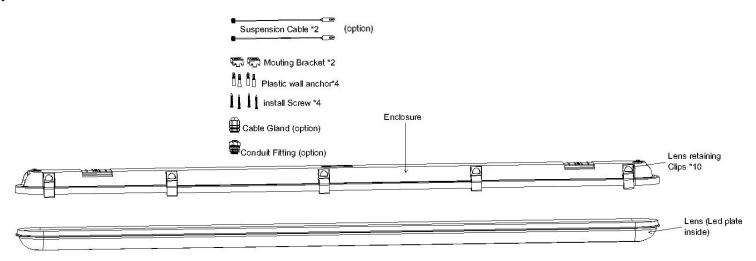
# **Installation Guide**

# **IK08/Wet Location**

#### ! Warning:

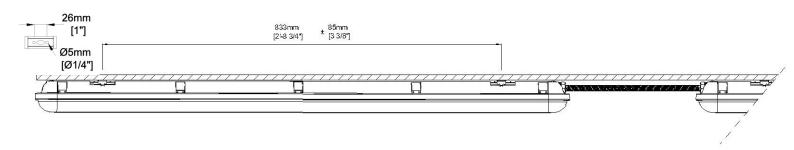
- Turn power off before inspection, installation or removal.
- Properly ground electrical enclosure.
- Make sure all install firmly.
- After installation cannot open the luminaries for cleaning and maintain.
- Use only UL approved wire for input/output connections, Minimum size 18 AWG.

#### **Systems Included:**

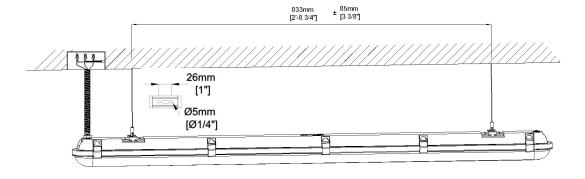


### **Mounting:**

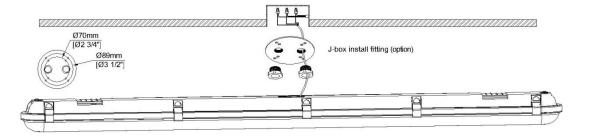
Surface Mounting Option (Connect 10 units max )



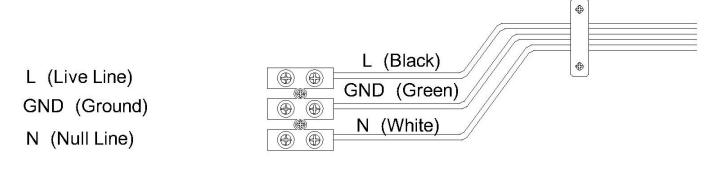
Suspended Mounting Option(Connect 10 units max)



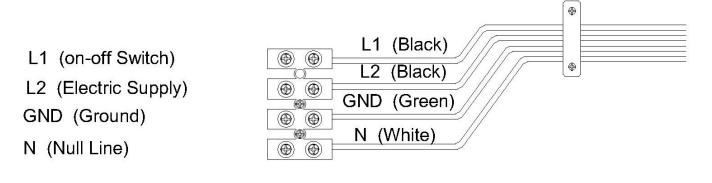
## J-Box Mounting Option



## Wiring:



Wiring of Standard



Wiring of Emgency